LEGISLATIVE BUDGET PRIORITIES

COMPENSATION & MANDATORY INCREASES

2.7% Compensation increase Mandatory cost increases to insurance premiums Dental insurance premium increase

Fuel and power (USHE:\$4.7M, UVU: \$415K)

PERFORMANCE FUNDING - USHE: \$30M, UVU: \$2.6M

• E	Enhance student success and accelerate completion _	\$500K
•	nstitutional and workforce readiness	\$305K
• [Digital transformation/cybersecurity	\$665K
• +	High-demand program expansion	\$1.14M

REQUESTS FOR APPROPRIATIONS

\$2M	
\$1M ongoing	

Al Institute

Utah Lake Research and Nature Center

CAPITAL FACILITIES




Student Athlete Success Center



Health Professions and Mental Health Building Total project cost: \$164M; UVU to raise \$35M





UVU ALUMNI ARE UTAH'S WORKFORCE



10,197 GRADUATES were honored at

commencement 2024



DEGREES

and certificates were awarded

UVU ranks in the top 20% of U.S. colleges for economic mobility. - Third Way



96% of graduates said their experiences at UVU were good or excellent.*



83% of UVU alumni work in Utah one year after graduation.*



77% of UVU alumni are living in Utah 10 years after graduation.

* UVU Business Intelligence and

CLEAR ROI

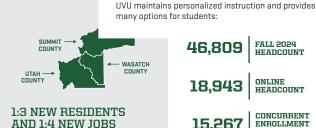


DUAL-MISSION MODEL

Utah's integrated, dual-mission model works by combining the community college and university functions through:

- Open admissions
 - Sharing resources
 - Sharing faculty
 - Sharing infrastructure
- Reducing noninstructional costs
- Eliminating the need for transfer articulation
- Directing more resources to educate students
- Coordinating curriculum

UVU'S SERVICE REGION



in Utah will be in UVU's service region.

UVU actively plans for Utah's growth:

uvu.edu/vision2030

FALL 2024 HEADCOUNT

HEADCOUNT

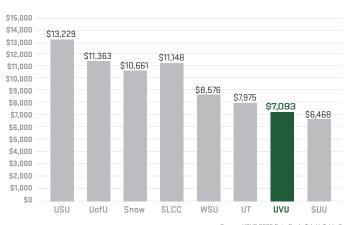
CONCURRENT ENROLLMENT HEADCOUNT

6.560

HYBRID HEADCOUNT

ONLINE **PROGRAMS**

2023-24 TAX FUNDS PER STUDENT



Source: USHE 2022 Data Book, Tab H, Table 9