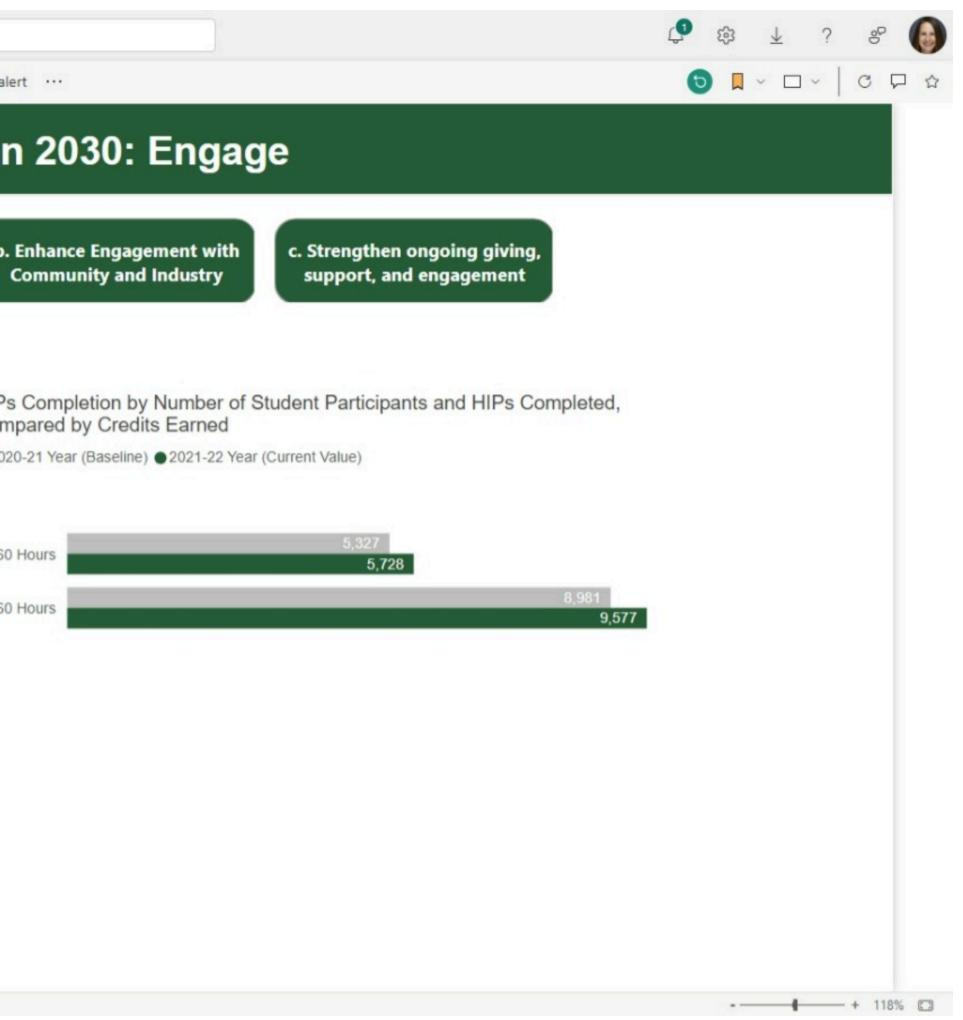
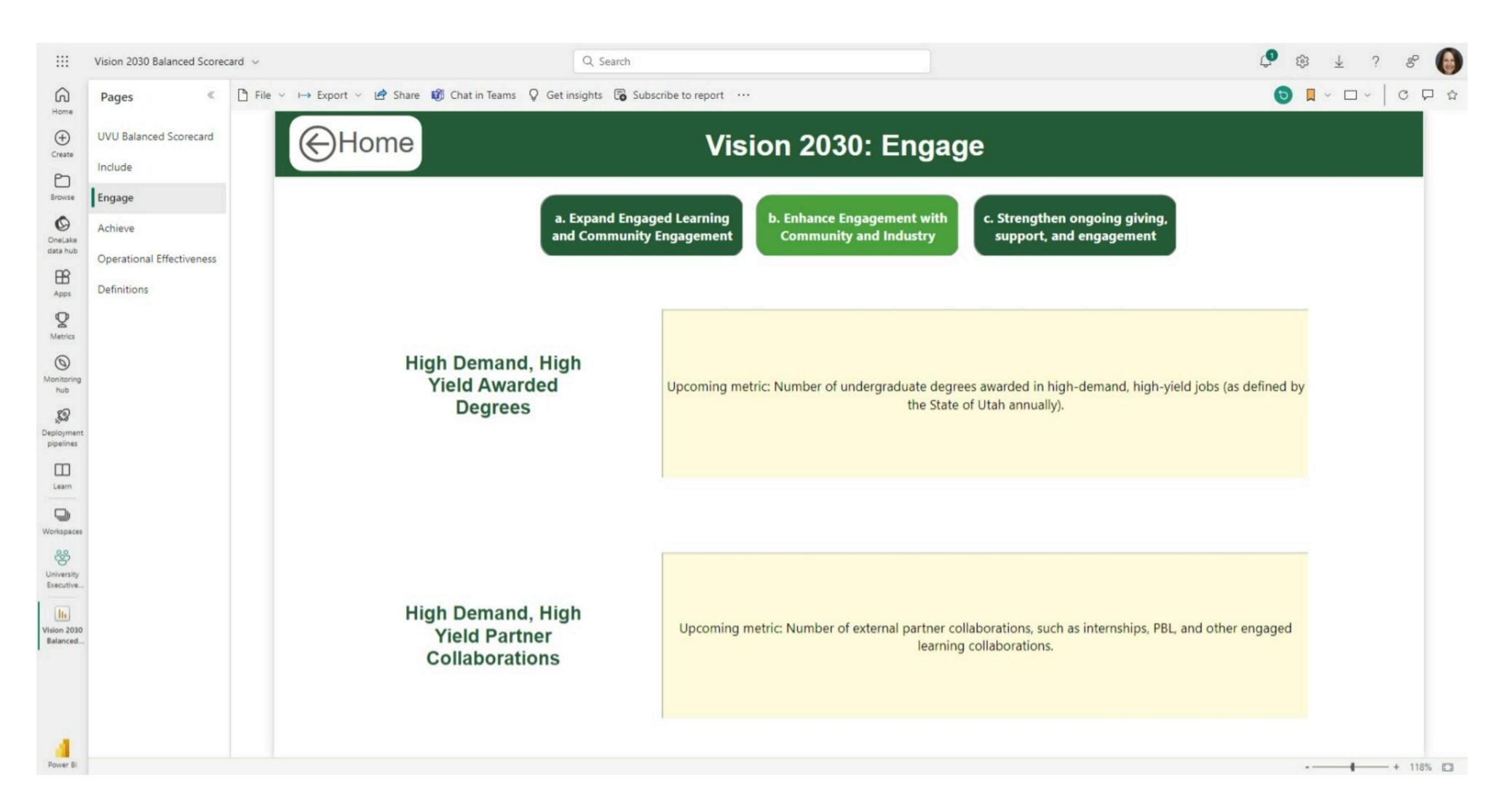
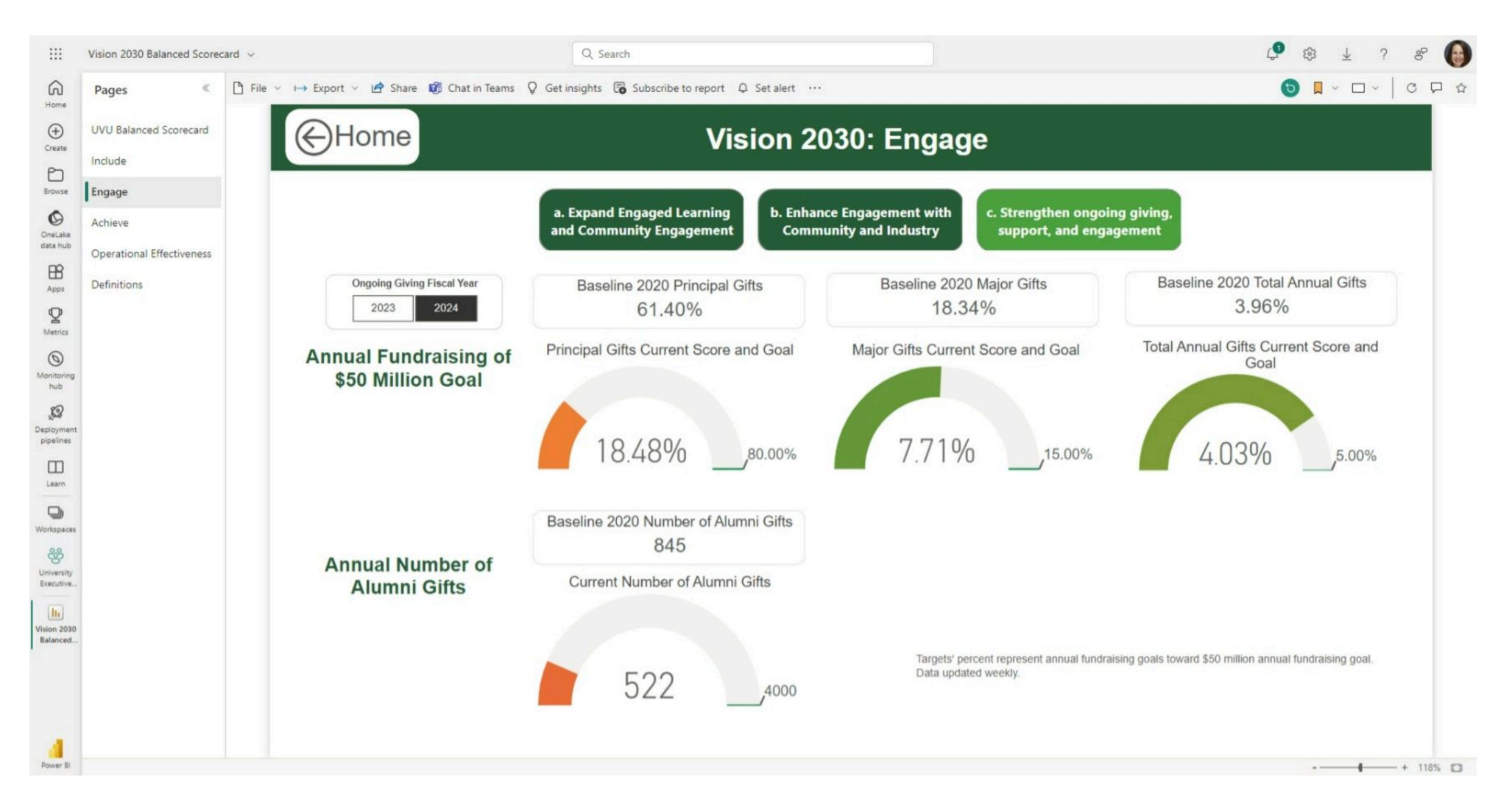


	Vision 2030 Balanced Score	card 🗸					Q Search		
Home	Pages «	🗅 File 🗸	↦ Export ~	🔄 Share	🗊 Chat in Teams	Q Get ins	ights 🕞 S	ubscribe to report	Q Set ale
(+) Create	UVU Balanced Scorecard		ЮH	ome				V	isior
Browse	Engage								
OneLake data hub	Achieve Operational Effectiveness							jaged Learning ty Engagemen	
Apps Q Metrics Monitoring hub	Definitions				Enga	and	0 1	Measure Type IIPs Students	HIPs Com 2020
Deployment pipelines					Enga				<=60 >60
Power BI									

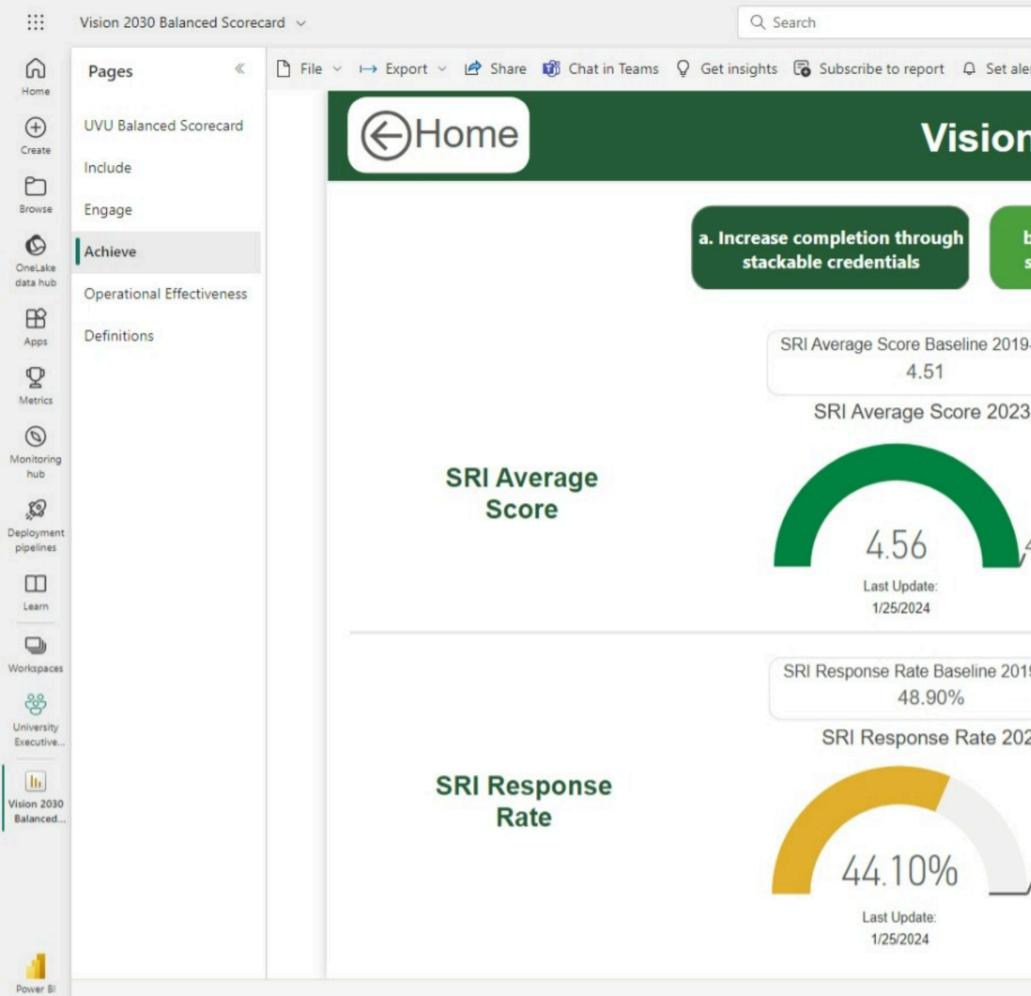






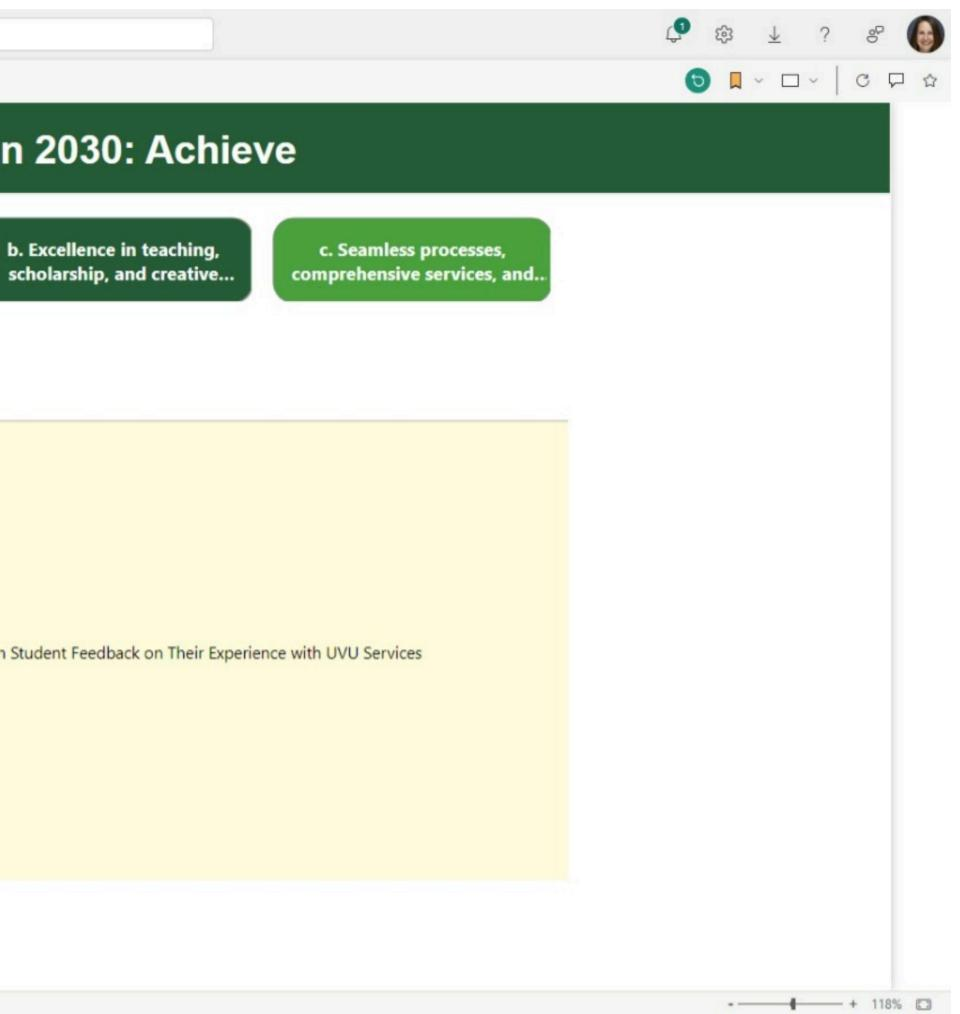
	Vision 2030 Balanced Score	card ~					Q Se	earch			
Home	Pages «	🗅 File 🗸	↦ Export ~	🔄 Share	🗊 Chat in Teams	Q Get	insights	Co Su	ubscribe to	report Q	Set ale
(+) Create	UVU Balanced Scorecard		ЮH	ome						Vis	ior
Browse	Engage	L P									
OneLake data hub	Achieve					a. 1			pletion t credentia		4
Apps Apps Metrics Monitoring hub Deployment pipelines Learn Workspaces Workspaces University Executive Vision 2030 Balanced	Operational Effectiveness Definitions				Learning		Student Count			4	
Power Bl											

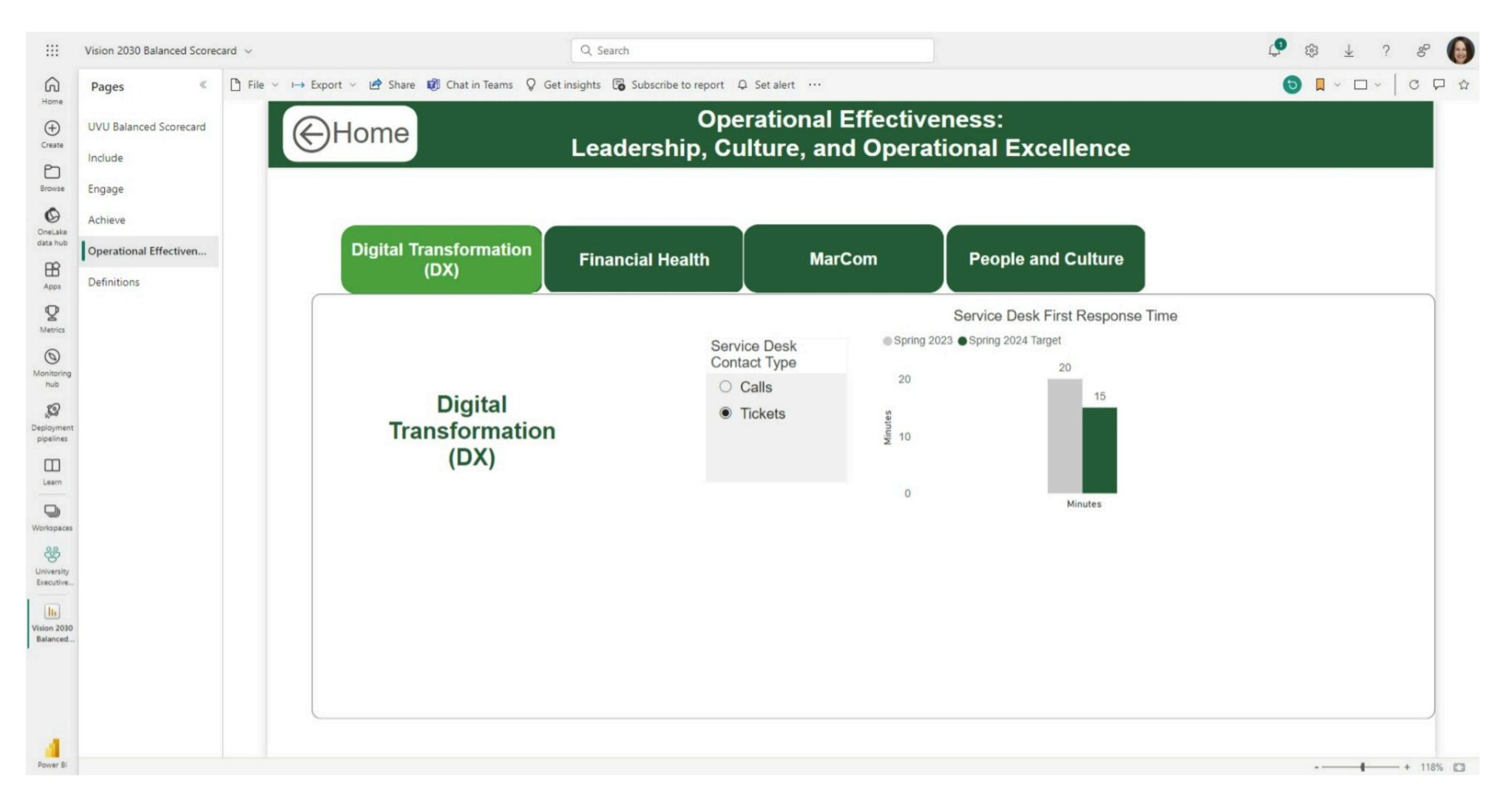


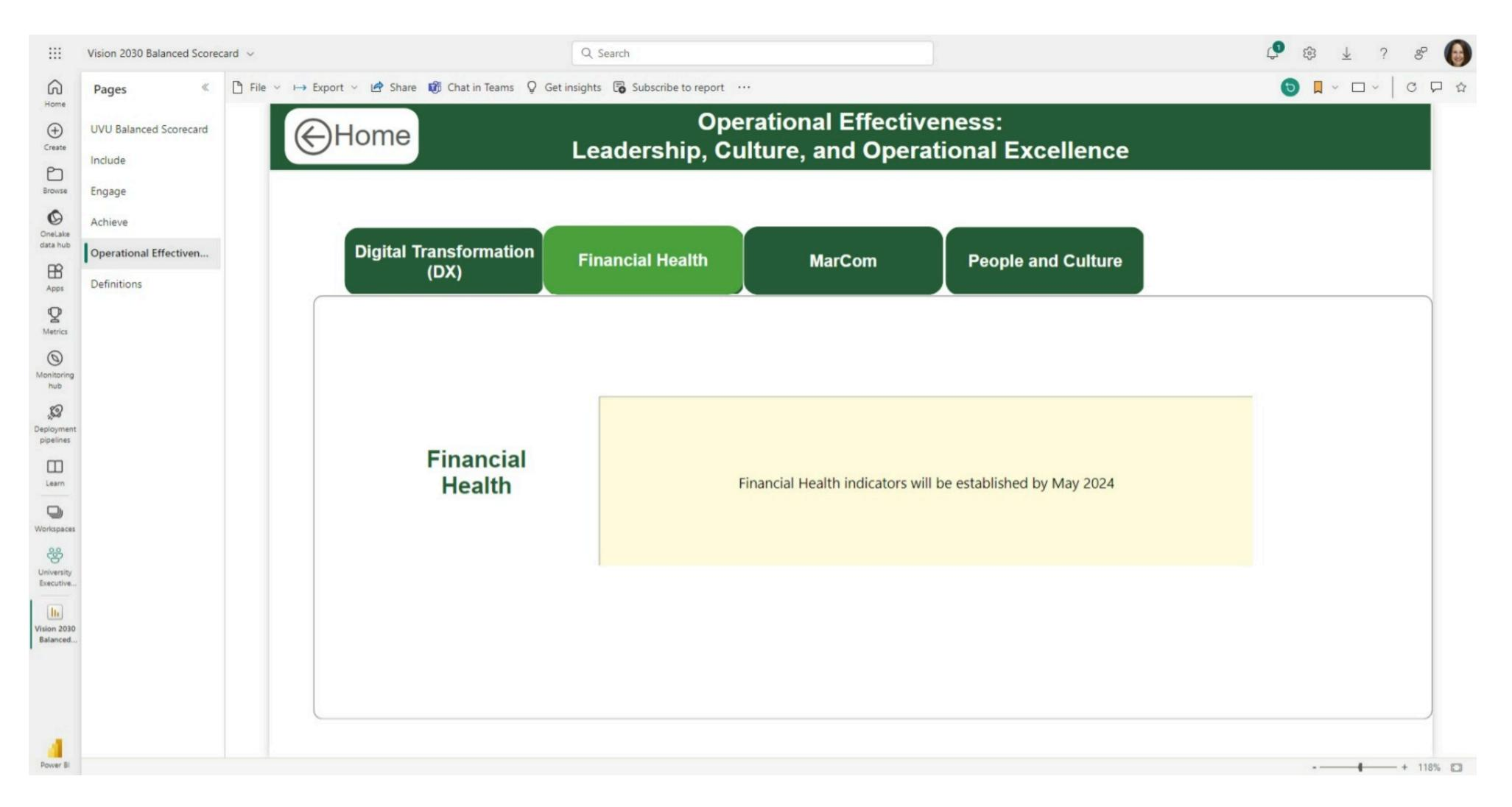


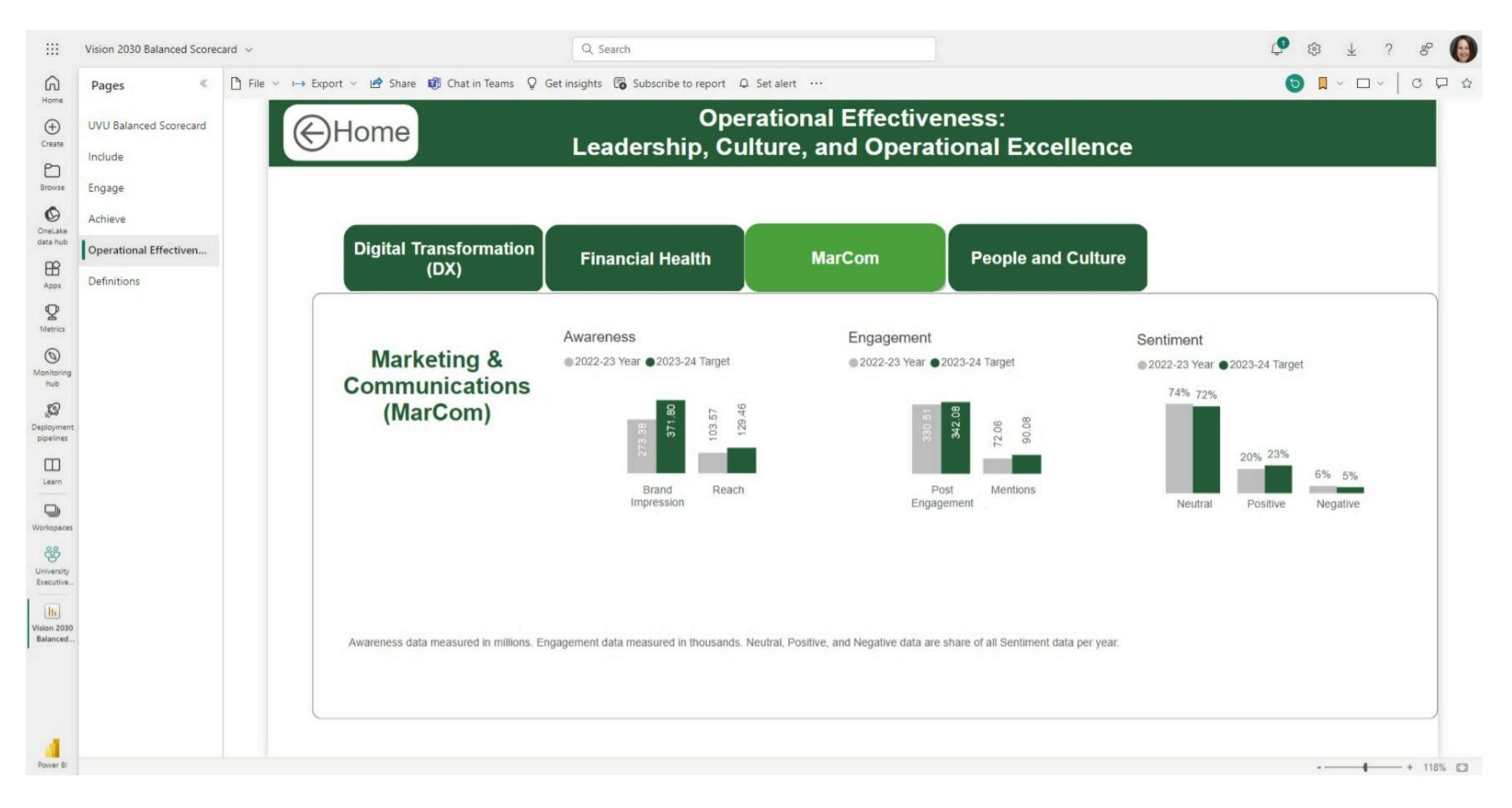
		() \$ ↓ ? \$ () () ↓ □ · □ · 0 ↓ ☆	
n 2030: Achie	ve		
b. Excellence in teaching, scholarship, and creative	c. Seamless processes, comprehensive services, and		
9-2020			
3			
4.55			
19-2020			
023			
70.00%			
		+ 118% 🖸	

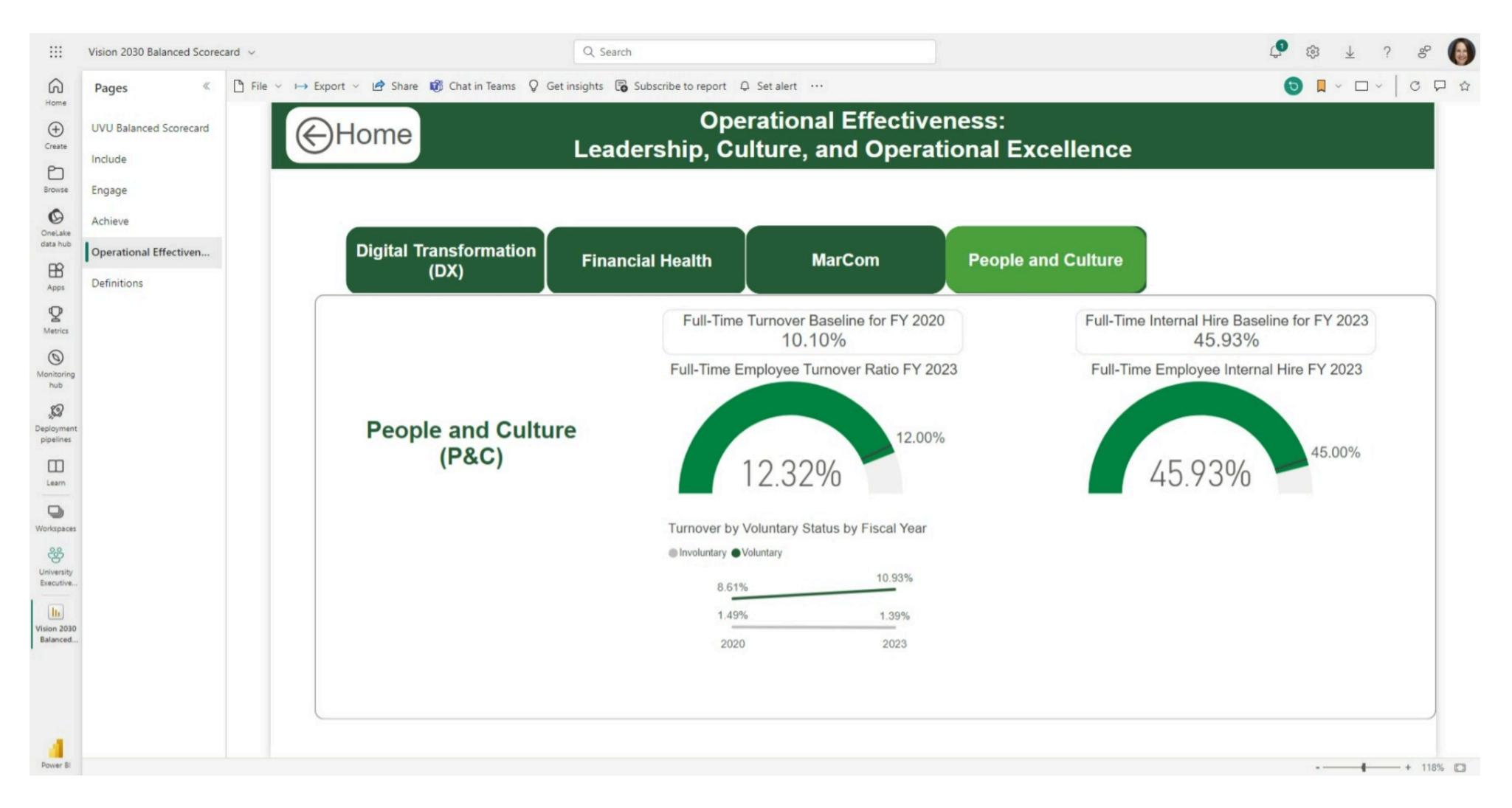
	Vision 2030 Balanced Score	card 🗸				Q :	Search	
Home	Pages «	🗅 File 🗸	→ Export ~	🔄 Share	🗊 Chat in Teams	Q Get insights	Subscribe to report	
Create	UVU Balanced Scorecard Include Engage		€H0	ome			V	ision
Browse OneLake data hub ConeLake data hub ConeLake data hub ConeLake data hub ConeLake data hub ConeLake data hub ConeLake Apps Metrics ConeLake data hub ConeLake data hub Co	Achieve Operational Effectiveness Definitions						e completion throug kable credentials	S
Power BI								











	Vision 2030 Balanced Score	card 🗸	Q Search
Home	Pages «	File ~ → Export ~ P Share C C	hat in Teams 💡 Get insights 🕞 Subscribe to report 🛛 🗛 Set al
(+) Create	UVU Balanced Scorecard	Home	Balanced S
Browse	Include Engage	Strategy Filter	Search by Term or Definition
OneLake	Achieve	Select all	Search
data hub Apps	Op Definitions Selected ess	Engage	Business Term Definition and Data Details
Pps Q Metrics		Include	
Monitoring		Operational Effectiveness	
hub		Linconteness	
, (2)		Ducing Town	
Deployment pipelines		Business Term	Definition and Data Details
Deployment		Business Term Average Fill	Definition and Data Details Average fill is the count of student course enrollment a courses. Measure split out by Face-to-Face (F2F), Mix
Deployment pipelines Learn			Average fill is the count of student course enrollment a courses. Measure split out by Face-to-Face (F2F), Mix FAFSA Completion is the number of degree-seeking s Student Aid (FAFSA) compared to the total number of timeframe as the aid year. High School Concurrent and
Deployment pipelines Learn		Average Fill	Average fill is the count of student course enrollment a courses. Measure split out by Face-to-Face (F2F), Mix FAFSA Completion is the number of degree-seeking s Student Aid (FAFSA) compared to the total number of
Deployment pipelines Learn Workspaces Workspaces		Average Fill FAFSA Completion	Average fill is the count of student course enrollment a courses. Measure split out by Face-to-Face (F2F), Mix FAFSA Completion is the number of degree-seeking s Student Aid (FAFSA) compared to the total number of timeframe as the aid year. High School Concurrent and based on an on-going year; final numbers may be differ HIP stands for "High Impact Practices." According to the evidenced-based teaching and learning practices that participate in them. This measure is split by the number
Deployment pipelines Learn Workspaces Workspaces University Executive		Average Fill FAFSA Completion HIPs	Average fill is the count of student course enrollment a courses. Measure split out by Face-to-Face (F2F), Mix FAFSA Completion is the number of degree-seeking s Student Aid (FAFSA) compared to the total number of timeframe as the aid year. High School Concurrent and based on an on-going year; final numbers may be diffe HIP stands for "High Impact Practices." According to the evidenced-based teaching and learning practices that participate in them. This measure is split by the number HIPs completed. Students may complete more than or The Outcome Measure is the percent of students who at UVU. The Outcome Measure goal for 2030 is 50%, 2022/23 year will complete a qualifying degree by 203 however, this is an intermediary measure of the 8 year

		ф 1 ф	<u>↓</u> ? a	er 🚯
ert ···		5 🛛 🗸	□ - c	□ □
corecard Definitions				
Balanced Scorecard Terms Include 8		8 Tota	al	
	Data Update			
	Data Update 12/15/2023			
ed, or Online course modalities. udents in an aid year completed a Free Application for Federal degree-seeking students who enrolled at UVU in the same I other non-degree seeking types are exlcuded. Current values				
ed, or Online course modalities. udents in an aid year completed a Free Application for Federal degree-seeking students who enrolled at UVU in the same I other non-degree seeking types are exlcuded. Current values rent. e Association of American Colleges and Universities, HIPs are provide significant educational benefits for students who r of students who participate in a HIP in a year and the number of	12/15/2023			
ed, or Online course modalities. udents in an aid year completed a Free Application for Federal degree-seeking students who enrolled at UVU in the same other non-degree seeking types are exlcuded. Current values rent. e Association of American Colleges and Universities, HIPs are provide significant educational benefits for students who r of students who participate in a HIP in a year and the number of e HIP in a year. completed any qualifying degree at UVU within 8 years of starting which means that 50% of the students who started at UVU in 0. Outcome Measure is also calculated at the 6 year mark; measure. 6 year outcomes are calculated for the 8 Year Outcome	12/15/2023 8/11/2023			
t the compared to the number of total enrollment available in GE ed, or Online course modalities. udents in an aid year completed a Free Application for Federal degree-seeking students who enrolled at UVU in the same d other non-degree seeking types are exlcuded. Current values rent. e Association of American Colleges and Universities, HIPs are provide significant educational benefits for students who r of students who participate in a HIP in a year and the number of the HIP in a year. completed any qualifying degree at UVU within 8 years of starting which means that 50% of the students who started at UVU in 0. Outcome Measure is also calculated at the 6 year mark; measure. 6 year outcomes are calculated for the 8 Year Outcome arlier point in time. UVU's resident tuition and fee rate per credit hour compared to teasure is good as it indicates UVU's tuition and fee rate is lower g UVU's rate to the average rate of peer schools and determining ge.	12/15/2023 8/11/2023 8/11/2023			